

April 3, 2024

Daily Currency & Commodities Outlook

Daily Recommendations						
Commodity/Index	Expiry	Action	Entry	Target	Stop Loss	Time Frame
Copper	April	Buy	767.50-768	776	763	Intraday

Research Analysts

Jay Thakkar jay.thakkar@icicisecurities.com Raj Deepak Singh rajdeepak.singh@icicisecurities.com

Saif Mukadam saif.mukadam@icicisecurities.com Anup Sahu anup.sahu@icicisecurities.com

Daily Snapshot



News and Developments

- Spot Gold prices surged to another record high of \$2280 yesterday amid retreat in Dollar and short term US treasury yield. Further, demand for safe haven increased on escalating tension in Middle East after Israeli strike on Iran's embassy in Syria. Iran has vowed to take revenge on Israel for an airstrike in Damascus.
- Dollar index slipped by 0.2% yesterday after US Federal Reserve officials articulated their support for 3 rate cuts this year. Meanwhile, sharp downside was cushioned due to you better than expected economic data from US. Report showed US job openings held steady at higher levels in February and new orders for manufactured goods rebounded more than expected in February
- US February JOLTS job openings unexpectedly edged up by 8,000 to 8.756 million and factory orders rose 1.4% MoM, stronger than expectations of 1.0%.
- As per CME Fedwatch tool, expectations for Fed to cut rate in June rose to 61.6% from 56.8% a day ago while, prospects of no rate cut slipped to 36.5% from 42.1% a day ago
- US Treasury yields moved higher to multi-months high after solid economic data but pared most of its gains latter as 2 Fed members said they favored three rate cuts this year. Yield on benchmark US 10-year treasury note rallied to 4.405%, highest since late November and 2-year treasury yield, which typically moves in step with interest rate expectations edged lower to 4.691% after touching a fresh 2 week high of 4.733%.
- Crude oil prices ended on the positive note gaining more than 1.7% yesterday amid mounting geopolitical tension in Middle East and eastern Europe and signs of strong demand
- Copper prices rallied as strong factory data from China and US raised hopes of pick up in demand for industrial metal.

Price Performance						
Commodity	LTP (₹)	Change	LTP (\$)	Change		
Gold	68928	0.87%	2278.00	1.18%		
Silver	77036	1.99%	26.12	4.13%		
Copper	769.7	0.50%	9017.00	1.69%		
Aluminium	212.6	1.46%	2377.00	1.71%		
Zinc	220.4	1.22%	2481.00	1.72%		
Lead	177.6	-0.53%	2021.00	-1.65%		
WTI Crude Oil	7077	1.14%	85.15	1.72%		
US Nat Gas	156.1	1.43%	1.86	1.25%		

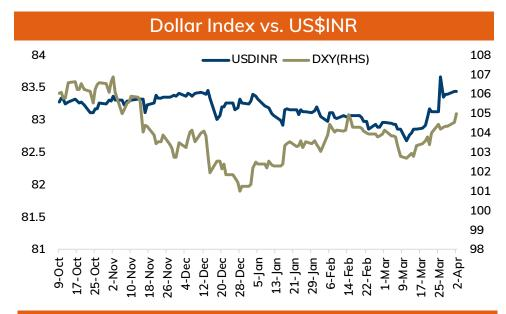
Futures	Close	% Change	Open Interest	Change in OI	Volume	Change in Vol
USDINR (26th Apr)	83.47	0.04%	3072955	459687	2437114	716691
EURINR (26th Apr)	89.81	-0.39%	113956	-86	164976	2339
GBPINR (26th Apr)	104.94	-0.37%	191663	16960	254073	-17599

Domestic Currencies

Daily Strategy Follow-up						
Commodity/Index	Expiry	Action	Entry	Target	Stoploss	Comment
Natural Gas	April	Buy	150.50-151	160	146	Profit Booked

Currency Outlook





EURINR vs. GBPINR



Rupee Outlook

- Rupee depreciated on Tuesday and went past the 83.40 mark amid weak Asian peers and higher crude oil prices. Meanwhile, open interest on dollar-rupee April month futures fell after brokers informed their clients of an RBI notification that would require that positions in rupee contracts can only be taken against contracted exposures.
- USDINR is expected to move towards the lower band of the consolidation range 83.30-83.55 amid correction in the dollar. Growing support for three rate cuts by the Fed members amid mixed US economic numbers could check the upside in the dollar. Moreover, higher forex reserves and better than expected domestic economic numbers would support the rupee to move towards 83.30. So we expect rupee to move in a very tight range of 83.30-83.55. Only a move below 83.30 it would slide towards 83.20.

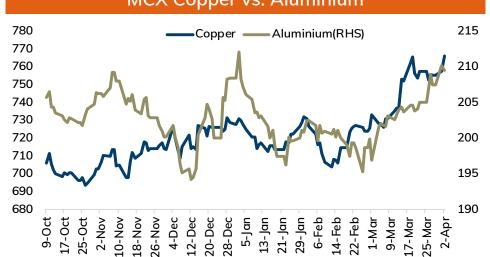
Euro and Pound Outlook

- Euro rebounded from its one month lows amid upward revision in the March manufacturing PMI data. Further, correction in the dollar index also supported the pair to regain its strength. EURUSD is expected to find support near 1.0720 and move higher towards 1.080 on expectation of sticky inflation numbers. EURINR April is likely to find support near 89.50 and move towards 90.20. Only move below 89.50 it would turn weaker.
- Pound recovered from its 6-week low on Tuesday amid softness in the dollar and improved manufacturing activity in UK. Manufacturing sector showed sign of growth in March as output and new orders increased following year-long. The pair is expected to hold support near 1.2520 and rebound towards 1.26 amid improved risk sentiments. GBPINR April is likely move towards 105.20 as long as it holds support of 104.50. Only a move below 104.50 it would slip towards 104.20 level.

Metal's Outlook







Bullion Outlook

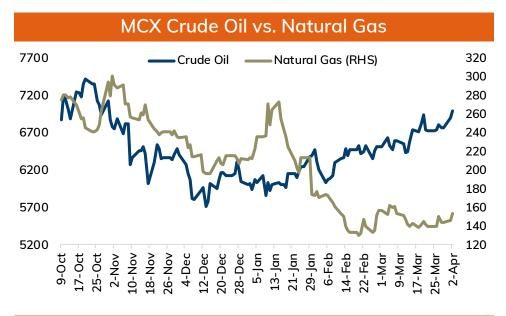
- Spot gold is likely to rise further towards \$2300 hitting another record high as long as it holds support near \$2260 level amid expectation of correction in dollar and US treasury yields. Dollar is moving south ahead of slew of economic data from US and US Fed Chair Powell Speech, to get fresh cues on interest rate trajectory. Moreover, demand for safe haven may increase on mounting tension in Middle East and eastern Europe. Iran vowed to respond to Israeli airstrike on Tehran consulate in Syria and even Hezbollah pledged punishment and revenge on Israel. Investors fear over region wide conflict
- MCX Gold June prices is likely to rise further towards 69,500 level as long as it sustains above 68,500 level. On Flip side, only close below 68,500 would change the course of direction pushing prices towards 10-Day EMA around 67,300 level
- MCX Silver May is expected to follow gold and rise further towards 78,000 level as long as it sustains above 76,000 level.

Base Metal Outlook

- Copper prices are expected to trade with the positive bias amid weakness in dollar and improved economic data from major countries across globe. Further, prices may rally on concerns over tightening market. Furthermore, persistent decline in stocks at LME registered warehouses would aid copper prices. Additionally, prices may move north on anticipation of interest rate cuts coming from central banks in the US and elsewhere
- MCX Copper is expected to move further north towards 776 level as long as it stays above 763 level. A break above 776 would open doors for 780 levels
- Aluminum is expected to rise towards 214 level as long as it remains above 211 level

Energy Outlook





	· C = 100 1	nodity	Diver	امييما	_
וווסכד	z comr		PIVOT	revei	S
	,	110010			_

Commodity	S2	S1	Pivot	R1	R2
Gold	68323	68626	68882	69185	69441
Silver	74685	75860	76486	77661	78287
Copper	763.0	766.4	768.9	772.3	774.8
Aluminium	207.5	210.1	211.7	214.2	215.8
Zinc	215.5	217.9	220.2	222.6	224.9
Lead	176.7	177.1	178.1	178.5	179.5
Crude Oil	6948	7012	7068	7132	7188
Nat Gas	146	151	154	159	162

Energy Outlook

- NYMEX Crude oil is expected to rise further towards \$86 levels as long as it hold the support near \$84.50 levels amid weak dollar and larger than expected fall in crude oil inventories. As per API crude stocks fell by about 2.3M barrels for week ending 29th March. Data also showed gasoline inventories fell by about 1.5M barrels and distillate by 2.6M barrels. Further, prices may rally as escalating geopolitical tension in Middle East and Eastern Europe raised concerns about tighter supplies. Moreover, investors will remain vigilant ahead of OPEC+ meeting where panel is unlikely to make any changes in oil output policy and official government crude oil inventory report
- MCX Crude oil is likely to rise towards 7180 levels as long as it trades above 6980 levels. A sustain break above 7180 level would open doors for 7250 levels
- MCX Natural gas April is expected to rise further towards 50-day EMA of 161 levels as long as it stays above 20-day EMA around 147 levels.

Daily Currency Pivot Levels

Futures	S2	S1	Pivot	R1	R2
US\$INR (Apr)	83.34	83.41	83.45	83.52	83.56
US\$INR (May)	83.40	83.46	83.50	83.56	83.60
EURINR (Apr)	89.34	89.57	89.83	90.06	90.32
EURINR (May)	90.05	90.18	90.36	90.50	90.67
GBPINR (Apr)	104.45	104.70	104.92	105.17	105.39
GBPINR (May)	105.05	105.23	105.36	105.53	105.66
JPYINR (Apr)	55.29	55.37	55.43	55.51	55.57
JPYINR (May)	55.74	55.78	55.81	55.85	55.88

Key Parameters



Major Currency Pairs

Currencies	Close	Pvs. Close	% Change
DXY	104.75	104.96	-0.20%
US\$INR	83.37	83.34	0.04%
EURUSD	1.0760	1.0740	0.19%
EURINR	89.87	89.56	0.35%
GBPUSD	1.2550	1.2577	-0.21%
GBPINR	104.88	104.58	0.29%

10 year government - Global Bonds Yields

Pvs. Close	Change
7.056	0.007
4.313	0.009
2.298	0.044
3.933	0.037
0.711	0.045
	7.056 4.313 2.298 3.933

US Crude Stocks Change (Barrels)

Release Date	Time (IST)	Actual	Forecast
27-03-2024	8:00 PM	3.2M	-0.7M
20-03-2024	8:00 PM	-2.0M.	-0.9M
13-03-2024	8:00 PM	-1.5M	0.9M
06-03-2024	9:00 PM	1.4M	2.4M
28-02-2024	9:00 PM	4.2M	3.1M
22-02-2024	9:30 PM	3.5M	3.9M
14-02-2024	9:00 PM	12.0M	3.3M

LME Warehouse Stocks (Tonnes)

Commodity	Current Stock	Change in Stock	% Change
Copper	107300	-750	-0.69%
Aluminium	571775	-1500	-0.26%
Zinc	264125	-1900	-0.71%
Lead	190575	-375	-0.20%
Nickel	74028	-150	-0.20%

Economic Calendar



Date & Time (IST)	Country	Data & Events	Actual	Expected	Previous	Impact
Monday, April 01, 2024						
7:30 PM	US	ISM Manufacturing PMI	50.3	48.5k	47.8k	High
Tuesday, April 2, 2024						
All Day	Europe	German Prelim CPI m/m		0.40%	0.40%	High
1:30 PM	Europe	Final Manufacturing PMI	46.1	45.70	45.70	Medium
2:00 PM	UK	Final Manufacturing PMI	50.3	49.90	49.90	Medium
7:30 PM	US	JOLTS Job Openings	8.76M	8.79M	8.86M	High
9:30 PM	US	FOMC Member Mester Speaks	-	-	-	Medium
Wednesday, April 3, 2024						
2:30 PM	Europe	CPI Flash Estimate y/y		2.50%	2.60%	Medium
2:45 PM		OPEC-JMMC Meetings		-	-	Medium
5:45 PM	US	ADP Non-Farm Employment Change		149k	140k	High
7:30 PM	US	ISM Services PMI		52.70	52.60	High
8:00 PM	US	Crude oil Inventories			(-2.0)M	Medium
9:20 PM	US	Fed Chair Pow ell Speaks				High
Thursday, April 4, 2024						
1:30 PM	Europe	Final Services PMI		51.1	51.1	Medium
2:00 PM	UK	Final Services PMI		53.4	53.4	Medium
6:00 PM	US	Unemployment Claims		214k	210k	High
Friday, April 5, 2024						
10:00 AM	India	RBI Interest rate decision		6.50%	6.50%	High
6:00 PM	US	Average Hourly Earnings m/m		0.30%	0.10%	High
6:00 PM	US	Non-Farm Employment Change		205k	275k	High
6:00 PM	US	Unemployment Rate		3.90%	3.90%	High





Pankaj Pandey Head – Research pankaj.pandey@icicisecurities.com

ICICI Direct Research Desk,

ICICI Securities Limited,

Third Floor, Brillanto House,

Road No 13, MIDC,

Andheri (East)

Mumbai – 400 093

research@icicidirect.com

8

Disclaimer



I/We, Jay Thakkar MBA (Finance), Raj Deepak Singh BE, MBA (Finance), Saif Mukadam BSc, MMS (Finance), Anup Sahu BSc, MBA (Finance) Research Analysts, authors and the names subscribed to this report, hereby certify that all of the views expressed in this research report accurately reflect our views about the subject issuer(s) or view(s) in this report, the also certify that no part of our compensation was, is, or will be directly or indirectly or indirectly related to the specific recommendation(s) or view(s) in this report have above mentioned and view or traceived any compensation from the componies mentioned in the report in the preceding twelve months and do not serve an officer, director or employee of the componies mentioned in the report in the

Terms & conditions and other disclosures:

ICICI Securities Limited (ICICI Securities) is a full-service, integrated investment banking and is, inter alia, engaged in the business of stock brokering and distribution of financial products.

ICICI Securities is Sebi registered stock broker, merchant banker, investment adviser, portfolio manager and Research Analyst. ICICI Securities is registered with Insurance Regulatory Development Authority of India Limited (IRDAI) as a composite corporate agent and with PFRDA as a Point of Presence. ICICI Securities Limited Research Analyst SEBI Registration Number – INH000000990. ICICI Securities Limited SEBI Registration is INZ000183631 for stock broker. Registered Office Address: ICICI Venture House, Appasaheb Marathe Marg, Prabhadevi, Mumbai – 400 025. CIN: L67120MH1995PLC086241, Tel: (91 22) 6807 7100. ICICI Securities is a subsidiary of ICICI Bank which is India's largest private sector bank and has its various subsidiaries engaged in businesses of housing finance, asset management. Iffe insurance, general insurance, energl insurance, energl insurance.

Investments in securities market are subject to market risks. Read all the related documents carefully before investing.

Registration granted by Sebi and certification from NISM in no way guarantee performance of the intermediary or provide any assurance of returns to investors. None of the research recommendations promise or guarantee any assured, minimum or risk-free return to the investors.

Name of the Compliance officer (Research Analyst): Mr. Atul Agrawal
Contact number: 022-40701000 E-mail Address: complianceofficer@icicisecurities.com

For any queries or grievances: Mr. Prabodh Avadhoot Email address: headservicequality@icicidirect.com Contact Number: 18601231122

ICICI Securities is one of the leading merchant bankers/ underwriters of securities and participate in virtually all securities trading markets in India. We and our associates might have investment banking and other business relationship with a significant percentage of companies covered by our Investment Research Department. ICICI Securities and its analysts, persons reporting to analysts and their relatives are generally prohibited from maintaining a financial interest in the securities or derivatives of any companies that the analysts cover.

Recommendation in reports based on technical and derivative analysis centre on studying charts of a stock's price movement, outstanding positions, trading volume etc as opposed to focusing on a company's fundamentals and, as such, may not match with the recommendation in fundamental reports. Investors may visit icicidirect.com to view the Fundamental and Technical Research Reports.

Our proprietary trading and investment businesses may make investment decisions that are inconsistent with the recommendations expressed herein.

The information and opinions in this report have been prepared by ICICI Securities and are subject to change without any notice. The report and information contained herein is strictly confidential and meant solely for the selected recipient and may not be altered in any way, transmitted to, copied or distributed, in part or in whole, to any other person or to the media or reproduced in any form, without prior written consent of ICICI Securities. While we would endeavour to update the information herein on a reasonable basis, ICICI Securities is under no obligation to update or keep the information current. Also, there may be regulatory, compliance or other reasons that may prevent ICICI Securities from doing so. Non-rated securities indicate that rating on a particular security has been suspended temporarily and such suspension is in compliance with applicable regulations and/or ICICI Securities policies, in circumstances where ICICI Securities might be acting in an advisory capacity to this company, or in certain other circumstances.

This report is based on information obtained from public sources and sources believed to be reliable, but no independent verification has been made nor is its accuracy or completeness guaranteed. This report and information herein is solely for informational purpose and shall not be used or considered as an offer document or solicitation of offer to buy or sell or subscribe for securities or other financial instruments. Though disseminated to all the customers simultaneously, not all customers may receive this report as a seme time. ICICI Securities will not treat recipients as customers by virtue of their receiving this report. Nothing in this report constitutes investment, legal, accounting and tax advice or a representation that any investments or strategy is suitable or propriate to your specific circumstances. The securities discussed and opinions expressed in this report may not be suitable for all investors, who must make their own investment deicisions, based on their own investment objectives, financial positions and needs of specific recipient. This may not be taken in substitution for the exercise of independent judgment by any recipient. The recipient should independently evaluate the investment risks. The value and return on investment may vary because of changes in interest rates, foreign exchange rates or any other reason. ICICI Securities accepts no liabilities whatsoever for any loss or damage of any kind arising out of the use of this report. Past performance is not necessarily a guide to future performance. Investors are advised to see Risk Disclosure Document to understand the risks associated before investing in the securities markets. Actual results may differ materially from those set forth in projections. Forward-looking statements are not predictions and may be subject to change without notice.

ICICI Securities or its associates might have managed or co-managed public offering of securities for the subject company or might have been mandated by the subject company for any other assignment in the past twelve months.

ICICI Securities or its associates might have received any compensation from the companies mentioned in the report during the period preceding twelve months from the date of this report for services in respect of managing or co-managing public offerings, corporate finance, investment banking or merchant banking, brokerage services or other advisory service in a merger or specific transaction.

ICICI Securities or its associates might have received any compensation for products or services other than investment banking or merchant banking or brokerage services from the companies mentioned in the report in the past twelve months.

ICICI Securities encourages independence in research report preparation and strives to minimize conflict in preparation of research report. ICICI Securities or its analysts did not receive any compensation or other benefits from the companies mentioned in the report or third party in connection with preparation of the research report. Accordingly, neither ICICI Securities nor Research Analysts and their relatives have any material conflict of interest at the time of publication of this report.

Compensation of our Research Analysts is not based on any specific merchant banking, investment banking or brokerage service transactions.

ICICI Securities or its subsidiaries collectively or Research Analysts or their relatives do not own 1% or more of the equity securities of the Company mentioned in the report as of the last day of the month preceding the publication of the research report.

Disclaimer



Since associates of ICICI Securities and ICICI Securities as an entity are engaged in various financial service businesses, they might have financial interests or actual/ beneficial ownership of one percent or more or other material conflict of interest in various companies including the subject company/companies mentioned in this report.

ICICI Securities may have issued other reports that are inconsistent with and reach different conclusion from the information presented in this report.

Neither the Research Analysts nor ICICI Securities have been engaged in market making activity for the companies mentioned in the report.

We submit that no material disciplinary action has been taken on ICICI Securities by any Regulatory Authority impacting Equity Research Analysis activities.

This report is not directed or intended for distribution to, or use by, any person or entity who is a citizen or resident of or located in any locality, state, country or other jurisdiction, where such distribution, publication, availability or use would be contrary to law, regulation or which would subject ICICI Securities and affiliates to any registration or licensing requirement within such jurisdiction. The securities described herein may or may not be eligible for sale in all jurisdictions or to certain category of investors. Persons in whose possession this document may come are required to inform themselves of and to observe such restriction.